



GRIDPRO plates are all unfurnished for easy and quick configuration with the required modules.

The 1 to 8 Gang plates designed for GRIDPRO are available from each of the existing Click wiring accessory ranges. These new additions seamlessly match the range they belong to, including standard fixing centres allowing uniform alignment. All range finishes and warranties apply to the new GRIDPRO plates.

Facsimile: 01827 63362

Website: www.scolmore.com

Scolmore International Ltd, 1 Scolmore Park, Landsberg, Lichfield Road Ind. Estate, Tamworth, Staffordshire, B79 7XB

Telephone: 01827 63454 **E-mail:** sales@scolmore.com, technical@scolmore.com






Product Range


Finish Comparison



Brushed Steel (BS)



Matt Black (BK)



Polar White (PW)



Polished Chrome (CH)



Stainless Steel (SS)

Facsimile: 01827 63362

Website: www.scolmore.com





Product Range

GRIDPRO Interchangeable Plate Inserts

SIN20200 1 - 2 Definity Module Insert

SIN20400 3 - 4 Definity Module Insert





SIN20200 SIN20400

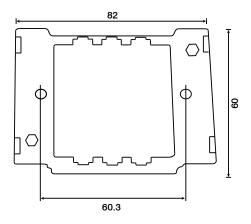
Facsimile: 01827 63362

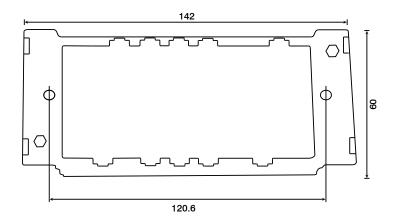
Website: www.scolmore.com





Product Dimensional Drawings (mm)





Facsimile: 01827 63362

Website: www.scolmore.com






Product Range		
GRIDPRO Interchangeable Plates		
SCP20401**	1 Gang Definity Grid Cover Plate	
SCP20402**	2 Gang Definity Grid Cover Plate	
SCP20403**	3 Gang Definity Grid Cover Plate	
SCP20404**	4 Gang Definity Grid Cover Plate	








SCP20402CH







SCP20404PW







Errors & Omissions excluded. Specification is subject to change without notice. ** Denotes Cover Plate Finish. SIN20200 or SIN20400 to be used with all plate sizes. Utilizes standard 1 gang and 2 gang BS4662 back boxes.

V1.0

Scolmore International Ltd, 1 Scolmore Park, Landsberg, Lichfield Road Ind. Estate, Tamworth, Staffordshire, B79 7XB

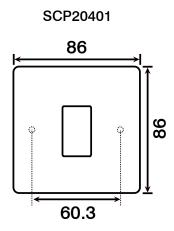
Telephone: 01827 63454 **E-mail:** sales@scolmore.com, technical@scolmore.com

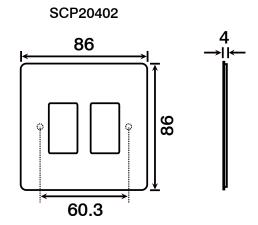
Facsimile: 01827 63362 Website: www.scolmore.com

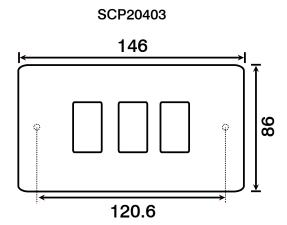


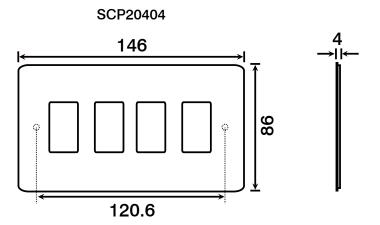


Product Dimensional Drawings (mm)









Errors & Omissions excluded. Specification is subject to change without notice. ** Denotes Cover Plate Finish. SIN20200 or SIN20400 to be used with all plate sizes. Utilizes standard 1 gang and 2 gang BS4662 back boxes.

V1.0

Facsimile: 01827 63362

Website: www.scolmore.com


Scolmore International Ltd, 1 Scolmore Park, Landsberg, Lichfield Road Ind. Estate, Tamworth, Staffordshire, B79 7XB


Telephone: 01827 63454 **E-mail:** sales@scolmore.com, technical@scolmore.com





GRIDPRO Interchangeable Plates SCP20506** 6 Gang Definity Grid Cover Plate SCP20508** 8 Gang Definity Grid Cover Plate WA512 2 Gang Double Row K/O Box 47mm Deep





SCP20508CH









Errors & Omissions excluded. Specification is subject to change without notice. ** Denotes Cover Plate Finish. SIN20400 to be used with all plate sizes. Utilizes standard 1 gang and 2 gang BS4662 back boxes.

V1.0

Scolmore International Ltd, 1 Scolmore Park, Landsberg, Lichfield Road Ind. Estate, Tamworth, Staffordshire, B79 7XB

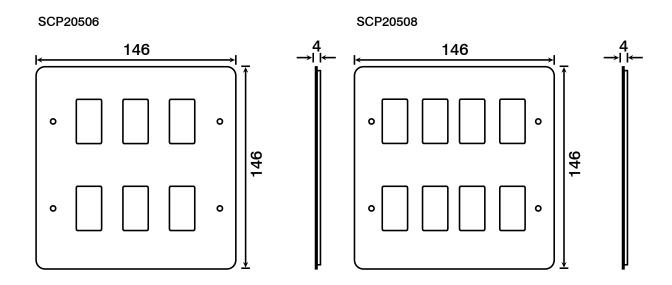
Telephone: 01827 63454
E-mail: sales@scolmore.com, technical@scolmore.com

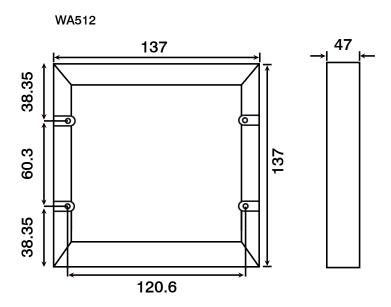
Facsimile: 01827 63362 Website: www.scolmore.com





Product Dimensional Drawings (mm)





Errors & Omissions excluded. Specification is subject to change without notice. ** Denotes Cover Plate Finish. SIN20400 to be used with all plate sizes. Utilizes standard 1 gang and 2 gang BS4662 back boxes.

V1.0

Facsimile: 01827 63362

Website: www.scolmore.com

Scolmore International Ltd, 1 Scolmore Park, Landsberg, Lichfield Road Ind. Estate, Tamworth, Staffordshire, B79 7XB





Technical Specification	
GRIDPRO Interchangeable Plates	
Material Composition	Cover Plate: Coated Stainless Steel or Polycarbonate (PW & BK)
	Definity Module Yokes: Galvanised Steel
	Earth Terminal: Brass
	Back Box: Galvanised Steel
Cable Size	Dependent on modules fitted
Back Box Depth	Dependent on modules fitted
Modular	Yes
Warranty	10 Years
IP Rating	IP20
Operational Temperature	-5° to +40°C
Standards	BS 5733 : 2010 + A1 : 2014
	BS 4662: 2006 + A1: 2009 (Back Boxes)

Additional Information

Ensure that the mains supply is isolated before commencing installation and refer to the circuit diagram with the relevant product.

Bare earth cables must always be covered with appropriate sleeving and wired to the earth terminal.

SCP20401 & SCP20402 requires (1x) SIN20200 1-2 Module Mounting Insert.

SCP20403 & SCP20404 requires (1x) SIN20400 3-4 Module Mounting Insert.

SCP20506 & SCP20508 requires (2x) SIN20400 3-4 Module Mounting Insert. These plates are designed to be used with specified back box WA512.

Errors & Omissions excluded. Specification is subject to change without notice.

V1.0

Facsimile: 01827 63362

Website: www.scolmore.com

Scolmore International Ltd, 1 Scolmore Park, Landsberg, Lichfield Road Ind. Estate, Tamworth, Staffordshire, B79 7XB

Telephone: 01827 63454 **E-mail:** sales@scolmore.com, technical@scolmore.com





Scolmore International Ltd

1 Scolmore Park: Landsberg Lichfield Road Industrial Estate Tamworth, Staffordshire B79 7XB

t: 01827 63454

f: 01827 63362

e: sales@scolmore.com

w: www.scolmore.com

EU DECLARATION OF CONFORMITY

1. Issuer Name Scolmore International Limited

2. Issuer Address 1 Scolmore Park, Landsberg,

> Lichfield Road Industrial Estate. Tamworth, Staffordshire, B79 7XB

3. Object(s) of Declaration **Definity Range**

> a. Group GRIDPRO Interchangeable Plates

b. Model No. SCP20401, SCP20402, SCP20403, SCP20404, SCP20506, SCP20508

- 4. The object of the declaration described above is in conformity with the requirements of the following Legislations:
- 5. All products contained within the aforementioned comply with the relevant standards and requirements listed below.

BS 5733: 2010 + A1: 2014

6. I hereby declare that the equipment named above has been designed to comply with the relevant sections of the above referenced specifications. The unit complies with all applicable Essential Requirements of the Directives.

In conjunction with the above all manufacture and process controls are in accordance with ISO 9001:2008.

This declaration has been issued under the sole responsibility of the manufacturer, signed at, for and on behalf of: Scolmore International Limited

Ross Turner - Technical Support Engineer





nssumer



