

## **Telephone and Data Sockets**



The smooth modern lines of the Definity accessory plate will fit easily into traditional and contemporary designs alike.


Definity Screwless Telephone and Data sockets are designed to fit effortlessly with the range, with simple installation to enhance the décor of any area.

Scolmore International Ltd, 1 Scolmore Park, Landsberg, Lichfield Road Ind. Estate, Tamworth, Staffordshire, B79 7XBTelephone: 01827 63454Facsimile: 01827 63362E-mail: sales@scolmore.com, technical@scolmore.comWebsite: www.scolmore.com





### **Telephone and Data Sockets**



Scolmore International Ltd, 1 Scolmore Park, Landsberg, Lichfield Road Ind. Estate, Tamworth, Staffordshire, B79 7XB

**Telephone:** 01827 63454 **E-mail:** sales@scolmore.com, technical@scolmore.com



# **Telephone and Data Sockets**

UK Telephone Outlet Inserts         SIN120**       Single Telephone Outlet - Master Insert         SIN121**       Twin Telephone Outlet - Master Insert         SIN125**       Single Telephone Outlet - Secondary Insert	Product Range	
SIN121** Twin Telephone Outlet - Master Insert	UK Telephone Outlet Ins	erts
	SIN120**	Single Telephone Outlet - Master Insert
SIN125** Single Telephone Outlet - Secondary Insert	SIN121**	Twin Telephone Outlet - Master Insert
	SIN125**	Single Telephone Outlet - Secondary Insert
SIN126** Twin Telephone Outlet - Secondary Insert	SIN126**	Twin Telephone Outlet - Secondary Insert

RJ11 Outlet Insert	
SIN115**	RJ11 (Irish/US) Outlet Insert



SIN115PW



SIN120BK



SIN121PW



SIN125PW

SIN126BK

Errors & Omissions excluded. Specification is subject to change without notice. \*\* Denotes Insert Colour

V1.0

Scolmore International Ltd, 1 Scolmore Park, Landsberg, Lichfield Road Ind. Estate, Tamworth, Staffordshire, B79 7XBTelephone: 01827 63454Facsimile: 01827 63362E-mail: sales@scolmore.com, technical@scolmore.comWebsite: www.scolmore.com



## **Telephone and Data Sockets**

Product Range	
UK Telephone Outlet Cov	er Plates
SCP120##	Single Telephone Outlet - Master Cover Plate
SCP121##	Twin Telephone Outlet - Master Cover Plate
SCP125##	Single Telephone Outlet - Secondary Cover Plate
SCP126##	Twin Telephone Outlet - Secondary Cover Plate

<b>RJ11 Outlet Cover Plate</b>	
SCP115##	RJ11 (Irish/US) Outlet Cover Plate



SCP115BS



SCP120BK



SCP121CH



SCP120PW

SCP121SS

Errors & Omissions excluded. Specification is subject to change without notice. ## Denotes Cover Plate Finish

V1.0

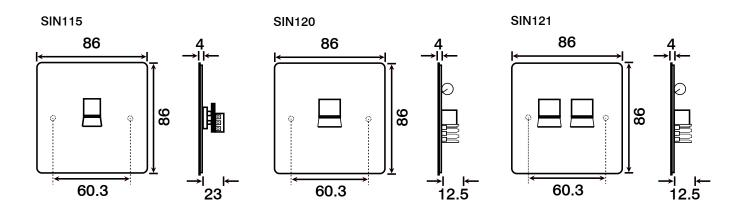
Scolmore International Ltd, 1 Scolmore Park, Landsberg, Lichfield Road Ind. Estate, Tamworth, Staffordshire, B79 7XBTelephone: 01827 63454Facsimile: 01827 63362E-mail: sales@scolmore.com, technical@scolmore.comWebsite: www.scolmore.com





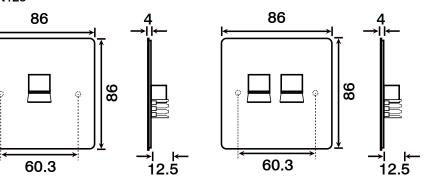
#### **Telephone and Data Sockets**

#### Product Dimensional Drawings (mm)





SIN126



Errors & Omissions excluded. Specification is subject to change without notice.

V1.0

Scolmore International Ltd, 1 Scolmore Park, Landsberg, Lichfield Road Ind. Estate, Tamworth, Staffordshire, B79 7XB

**Telephone:** 01827 63454 **E-mail:** sales@scolmore.com, technical@scolmore.com





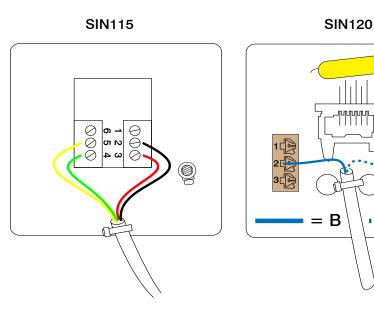
**SIN121** 

hund

C

## **Telephone and Data Sockets**

### Wiring Diagrams



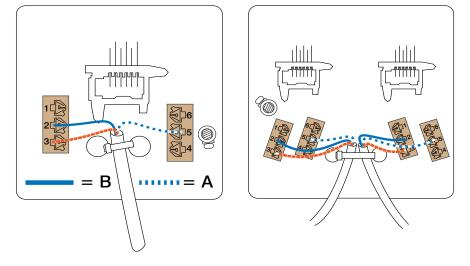
SIN125

SIN126

0

Α

....=



Errors & Omissions excluded. Specification is subject to change without notice.

V1.0

Scolmore International Ltd, 1 Scolmore Park, Landsberg, Lichfield Road Ind. Estate, Tamworth, Staffordshire, B79 7XB

**Telephone:** 01827 63454 **E-mail:** sales@scolmore.com, technical@scolmore.com



# **Telephone and Data Sockets**

<b>Technical Specification</b>	
Telephone and Data Sockets	
Material Composition	Insert: Polycarbonate
	Cover Plate: Coated Stainless Steel or Polycarbonate (PW & BK)
Connection Types	RJ11 Socket - Screw Terminals
	Telephone Sockets - IDC
Back Box Depth	25mm - 47mm
Warranty	10 Years
IP Rating	IP20
<b>Operational Temperature</b>	-5° to +40°C
Standards	The Low Voltage Directive 2006/95/EC
	BS 6312-2-2:1997 (where applicable)
	BS EN 50173-1:2011 (where applicable)
	BS 5733:1995 (where applicable)

#### **Additional Information**

Ensure that the mains supply is isolated before commencing installation and refer to the circuit diagram with the relevant product.

Bare earth cables must always be covered with appropriate sleeving and wired to the earth terminal.

Errors & Omissions excluded. Specification is subject to change without notice.

V1.0

Scolmore International Ltd, 1 Scolmore Park, Landsberg, Lichfield Road Ind. Estate, Tamworth, Staffordshire, B79 7XB

Telephone: 01827 63454 E-mail: sales@scolmore.com, technical@scolmore.com



**CLÍCK**<sup>®</sup> definity

Scolmore International Ltd 1 Scolmore Park: Landsberg Lichfield Road Industrial Estate Tamworth, Staffordshire B79 7XB

t: 01827 63454 f: 01827 63362 e: sales@scolmore.com w: www.scolmore.com

#### **DECLARATION OF CONFORMITY**

- 1. Issuer Name
   Scolmore International Limited

   2. Issuer Address
   1 Scolmore Park, Landsberg,

   Lichfield Road Industrial Estate,
   Tamworth, Staffordshire, B79 7XB
- 3. Object(s) of Declaration Definity Range
   a. Group Telephone & Data Socket Outlets
   b. Model No. SIN115, SIN120, SIN121, SIN125, SIN126
- 4. The object of the declaration described above is in conformity with the requirements of the following Legislations:

Document No	Title
2006/95/EC	Low Voltage Directive

5. All products contained within the aforementioned comply with the relevant standards and requirements listed below.

BS 6312-2-2 : 1997 (where applicable) BS EN 50173-1 : 2011 (where applicable) BS 5733 : 1995 (where applicable)

6. I hereby declare that the equipment named above has been designed to comply with the relevant sections of the above referenced specifications. The unit complies with all applicable Essential Requirements of the Directives.

In conjunction with the above all manufacture and process controls are in accordance with ISO 9001:2008

Signed, for and on behalf of: Scolmore International Limited

Batto

Steven Bettson BSc - Senior Technical Support Engineer





