





# **10A 3 Pole Fan Isolation Switch**




The smooth modern lines of the Define accessory plate will fit easily into traditional and contemporary designs alike.

Define flat plate Fan Isolation Switches, offer a safe and effective method of isolating fan units for work to be carried out in areas where there is little or no natural light. For example, lighting circuits may need to remain live whilst maintenance work is carried out in safety.

Scolmore International Ltd, 1 Scolmore Park, Landsberg, Lichfield Road Ind. Estate, Tamworth, Staffordshire, B79 7XBTelephone: 01827 63454Facsimile: 01827 63362E-mail: sales@scolmore.com, technical@scolmore.comWebsite: www.scolmore.com



## **10A 3 Pole Fan Isolation Switch**



Polished Chrome (CH)

SSCLATON SS ON

Stainless Steel (SS)

V1.0

Scolmore International Ltd, 1 Scolmore Park, Landsberg, Lichfield Road Ind. Estate, Tamworth, Staffordshire, B79 7XB

**Telephone:** 01827 63454 **E-mail:** sales@scolmore.com, technical@scolmore.com Facsimile: 01827 63362 Website: www.scolmore.com



## **10A 3 Pole Fan Isolation Switch**

### **Product Range**

**'Ingot' 3 Pole Fan Isolation Switch** 

FP\*\*520##

'Ingot' 10A 3 Pole Fan Isolation Switch

3 Pole Fan Isolation Switch & Fus	ed Connection Module (via MiniGrid)
FP**404##	2 Gang Quad Aperture Plate
MD020**	10A Twin Width 3 Pole Fan Isolation Switch Module
MD047**	Fused Connection Unit Module



FPBS520BK



Errors & Omissions excluded. Specification is subject to change without notice. \*\* Denotes Plate Finish, ## Denotes Insert Colour

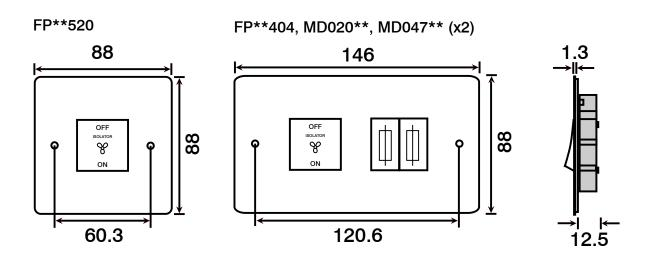
V1.0

Scolmore International Ltd, 1Scolmore Park, Landsberg, Lichfield Road Ind. Estate, Tamworth, Staffordshire, B79 7XBTelephone: 01827 63454Facsimile: 01827 63362E-mail: sales@scolmore.com, technical@scolmore.comWebsite: www.scolmore.com

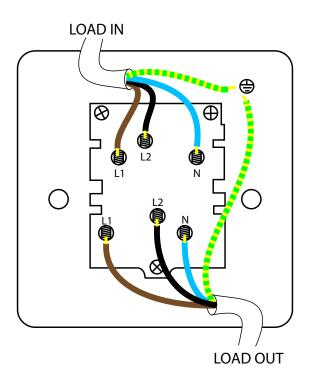


## **10A 3 Pole Fan Isolation Switch**

**Product Dimensional Drawings (mm)** 



**Product Wiring Diagram** 



Errors & Omissions excluded. Specification is subject to change without notice. \*\* Denotes Plate Finish

Scolmore International Ltd, 1 Scolmore Park, Landsberg, Lichfield Road Ind. Estate, Tamworth, Staffordshire, B79 7XB

**Telephone:** 01827 63454 **E-mail:** sales@scolmore.com, technical@scolmore.com Facsimile: 01827 63362 Website: www.scolmore.com



# **10A 3 Pole Fan Isolation Switch**

Technical Specification	
3 Pole Fan Isolation Switch	
Material Composition	Front Plate: Stainless Steel
	Rear Housing: Nylon
	Terminals: Brass
	Earth Strap: Mild Steel
	Terminal Screws: Steel & Yellow Passivated
	Silver "on-lay" Copper / Brass Contacts
Voltage	240V~ 50Hz
Current Rating	10A
Terminal Size	3.5mm ø
Torque Value	0.4Nm
Cable Size	1 x 2.5mm², 2 x 1.5mm²
Back Box Depth	25mm - 47mm
Warranty	10 Years
IP Rating	IP20
Operational Temperature	-5° to +40°C
Standards	The Low Voltage Directive 2006/95/EC
	EN 60669-2-4:2005
	EN 60669-1:1999+A1:2002+A2:2008

#### **Additional Information**

Ensure that the mains supply is isolated before commencing installation and refer to the circuit diagram with the relevant product.

Bare earth cables must always be covered with appropriate sleeving and wired to the earth terminal.

FP\*\*520 are not interchangeable with the MiniGrid System however,

a Fused Fan Isolation Switch can be created using componenents from the MiniGrid System MINICE



V1.0

Errors & Omissions excluded. Specification is subject to change without notice.

Scolmore International Ltd, 1 Scolmore Park, Landsberg, Lichfield Road Ind. Estate, Tamworth, Staffordshire, B79 7XB

**Telephone:** 01827 63454 **E-mail:** sales@scolmore.com, technical@scolmore.com Facsimile: 01827 63362 Website: www.scolmore.com



Scolmore International Ltd 1 Scolmore Park: Landsberg Lichfield Road Industrial Estate Tamworth, Staffordshire B79 7XB

t: 01827 63454 f: 01827 63362 e: sales@scolmore.com w: www.scolmore.com



### **DECLARATION OF CONFORMITY**

- Issuer Name
  Scolmore International Limited
  Issuer Address
  Scolmore Park, Landsberg, Lichfield Road Industrial Estate, Tamworth, Staffordshire, B79 7XB
- 3. Object(s) of Declaration Define Range
  a. Group Fan Isolation Switch
  b. Model No. FP-520
- 4. The object of the declaration described above is in conformity with the requirements of the following Legislations:

Document No	Title
2006/95/EC	Low Voltage Directive

5. All products contained within the aforementioned comply with the relevant standards and requirements listed below.

EN 60669-1:1999 + A1:2002 + A2:2008 EN 60669-2-4 : 2005

6. I hereby declare that the equipment named above has been designed to comply with the relevant sections of the above referenced specifications. The unit complies with all applicable Essential Requirements of the Directives.

In conjunction with the above all manufacture and process controls are in accordance with ISO 9001:2008

Signed, for and on behalf of: Scolmore International Limited

Steven Bettson BSc - Senior Technical Support Engineer

atto

**CE13** 



